Open APIs for Open Minds

Effective data visualization and analysis using SpagoBl

Davide Zerbetto – Engineering Ingegneria Informatica S.p.A SpagoBI consultant. Data Visualization GE – SpagoBI owner davide.zerbetto@eng.it



SpagoBI is the 100% open source Business Intelligence and Big Data analytics



Engineering Group & SpagoBI Labs



- Leader is software and IT services in Italy
- 8,100 professionals + 3,000 external resources
- 8% market share in Italy
- 878 mn€
- Worldwide offices: Italy, Belgium, Republic of Serbia, Norway, South America and United States
- All vertical markets and 4 main business units: Public Administration & Healthcare, Telco & Utilities, Industry & Services, Finance



Engineering Group & SpagoBI Labs



- 40 skilled high professionals
- More than 100 integrators partners
- 5 continents support provided by partners



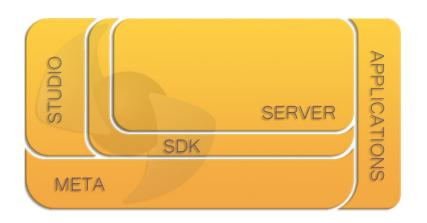
An unique solution

- Pure Open Source Model
- Released at no license fee
- Full flexibility and scalability
- Comprehensive set of analytical solutions
- No software and vendor lock-in → right to use the software is separated from the purchase of professional services
- Embracing innovation, integrating emerging technologies, results coming from research activities and contributions



SpagoBI architecture

Providing the right tool for each type of user, from business users and decision makers, to developers and administrators.





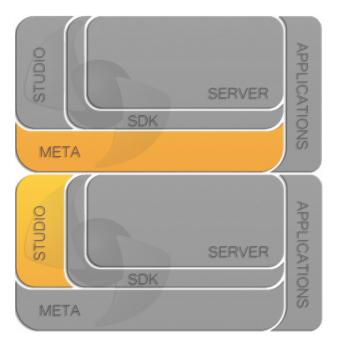


SpagoBI modules



SpagoBI Server

the core of the suite including the analytical tools and features

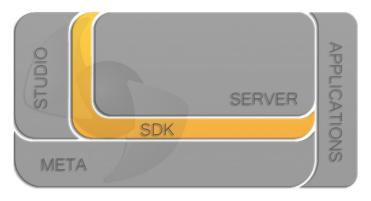


SpagoBI Meta and Studio

the integrated development environments to organize data and create analysis

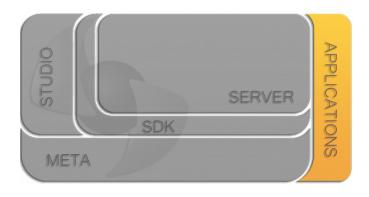


SpagoBI modules



SpagoBI SDK

the integration layer allowing to use SpagoBI with external tools

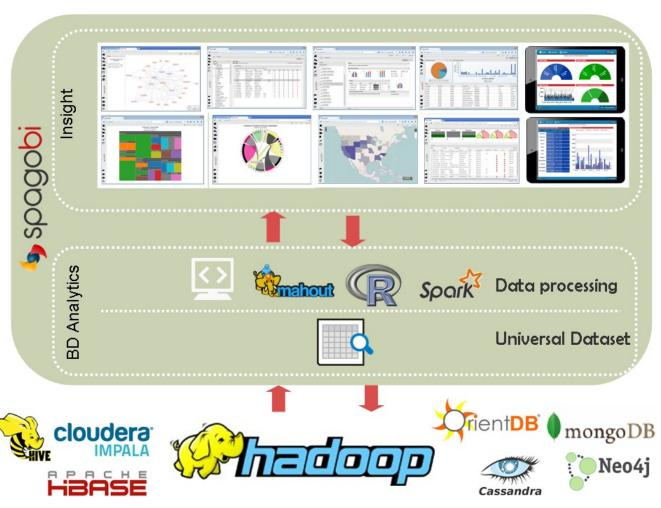


SpagoBI Applications

a collection of vertical analytical models that are developed using SpagoBI



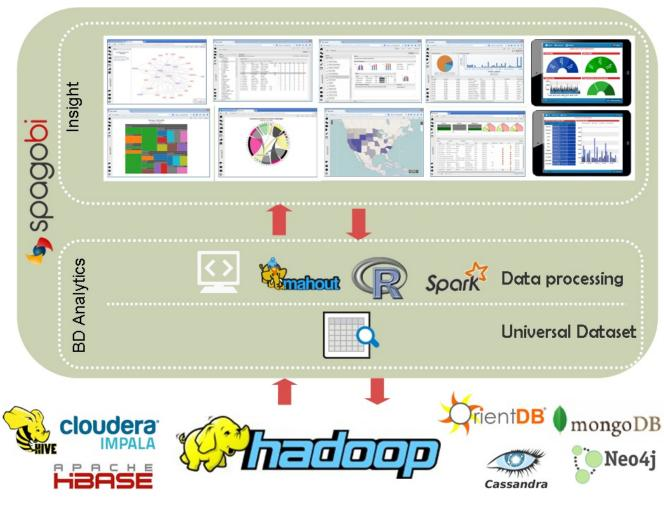
Big data analysis



- Big data = Enterprise data + external data
- Data / text mining
- Combined views
- Mash-up capabilities
- Advanced visualization (networks, etc.)



Big data analysis



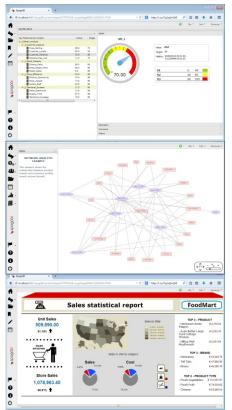
- DataSet component drives big data as data towards analytical engines
- DataSet can be processed by advanced techniques (mining)
- DataSet is an abstraction layer from data sources' variety

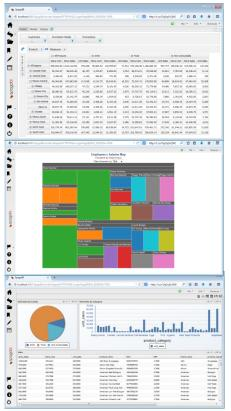


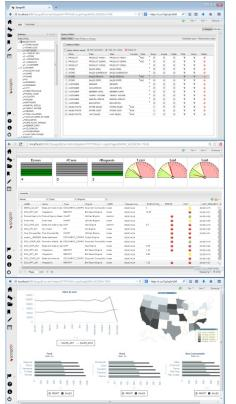
Full analytical capabilities

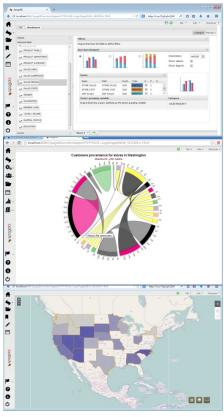
- READY TO USE: Report, Chart, Interactive Cockpit, KPI
- BUILD BY YOURSELF: Ad-Hoc Reporting, Self-service BI, In-Memory Cockpit
- EXPLORATIVE: OLAP Cubes, Visual Inquiring
- ADVANCED ANALYTICS: Location Intelligence, Data mining, RT console, Network analysis, What-if, Social listening













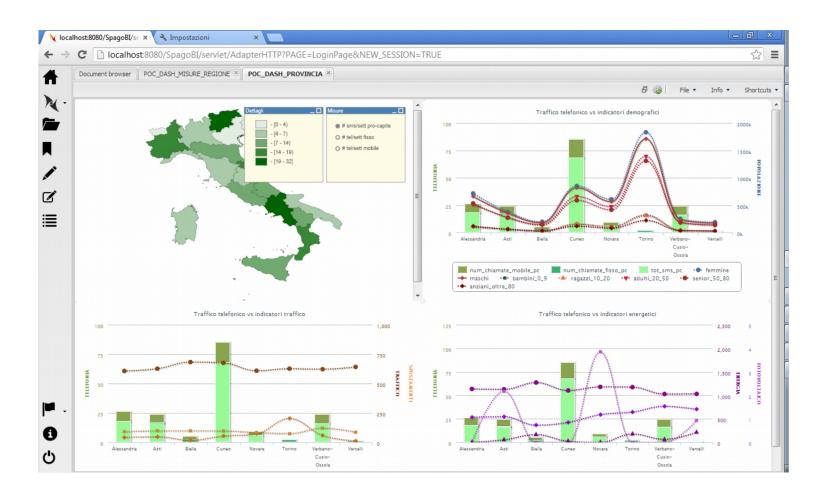






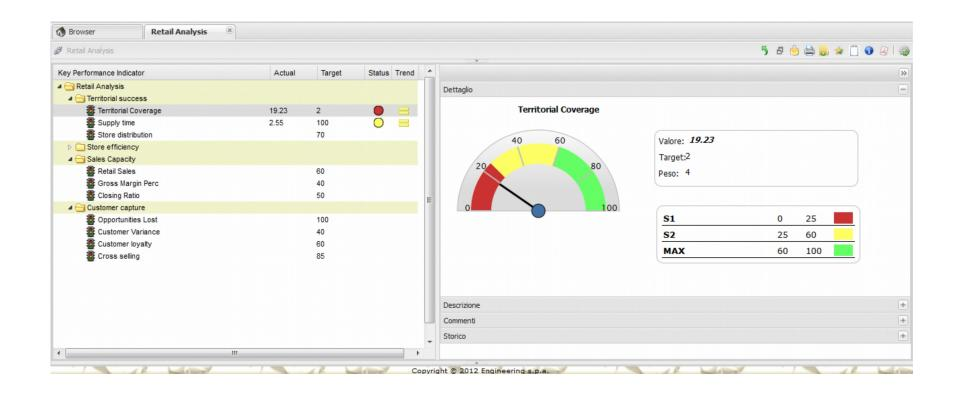


Composed dashboard



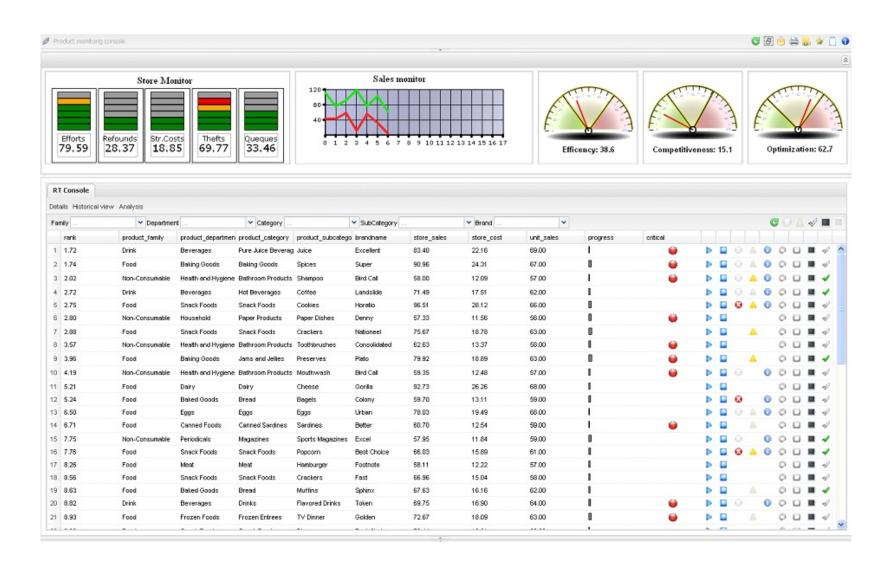


KPI document



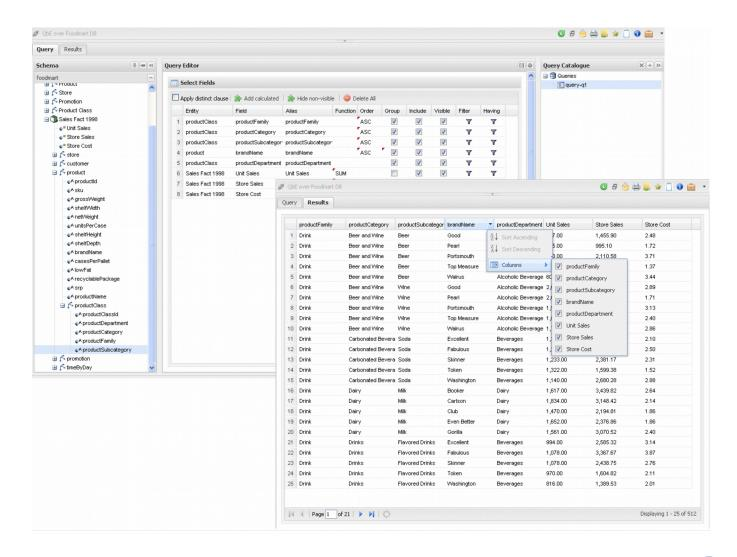


Real-time analysis



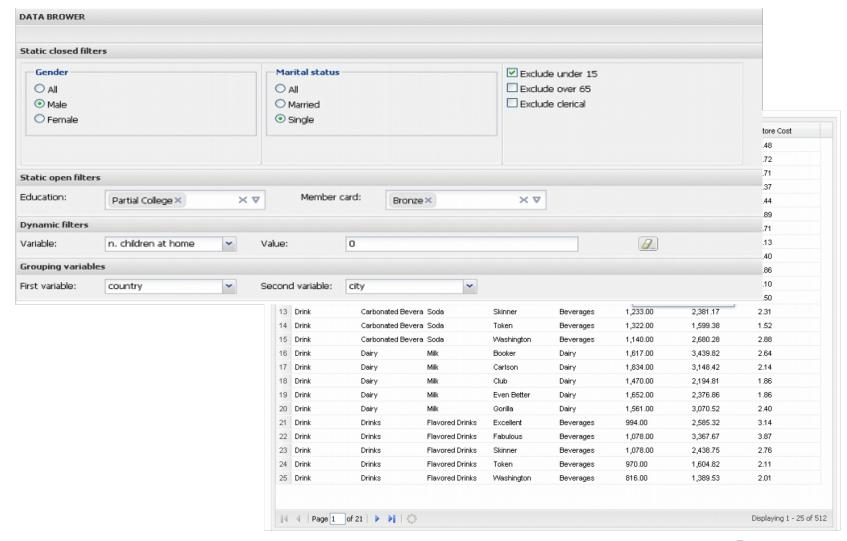


Free enquiry



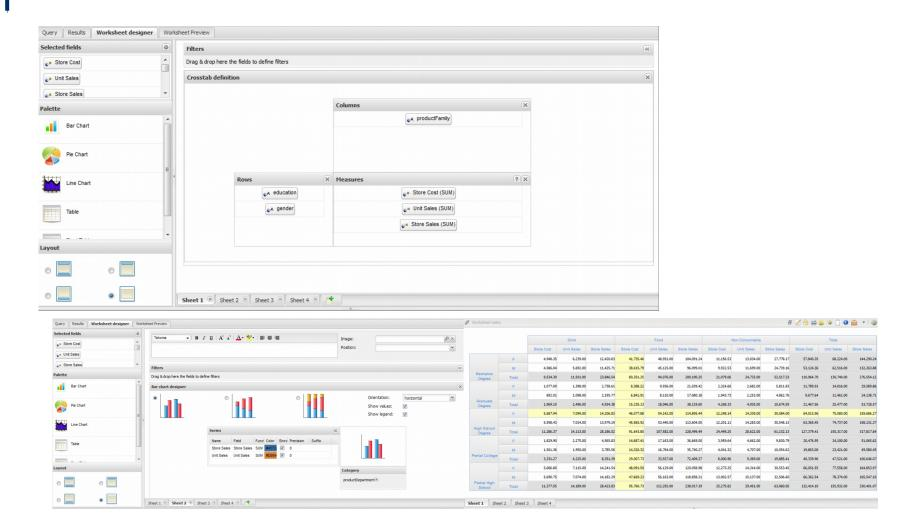


Smart filter



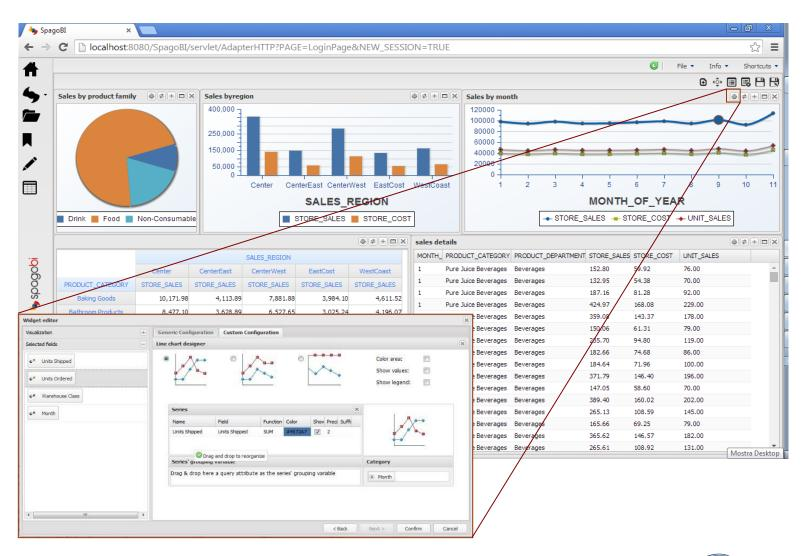


Ad-hoc reporting



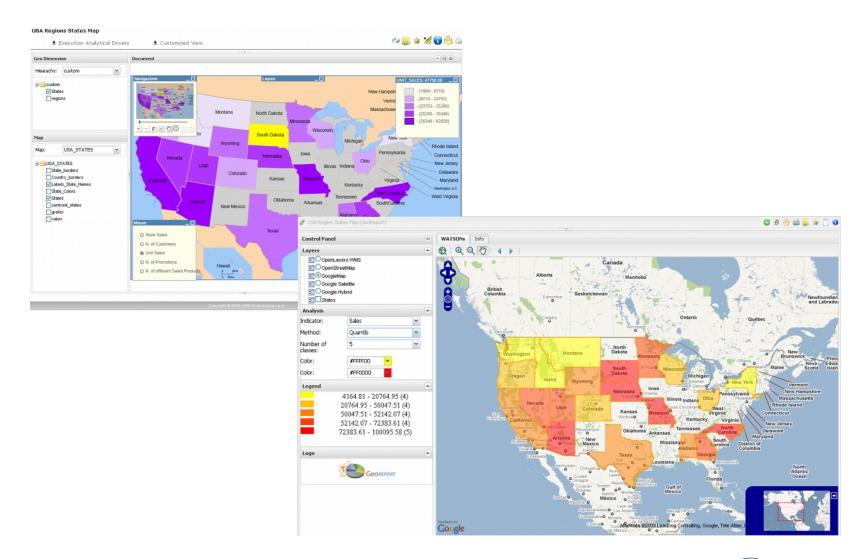


Self-service cockpit



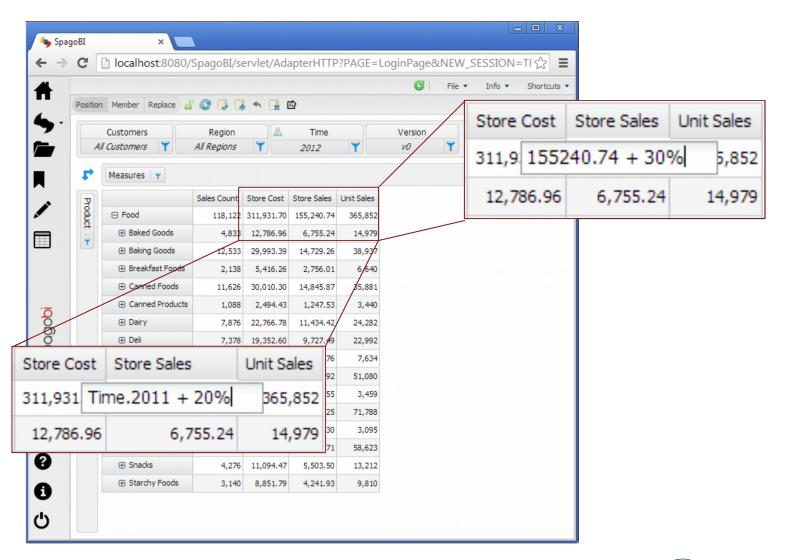


Location intelligence



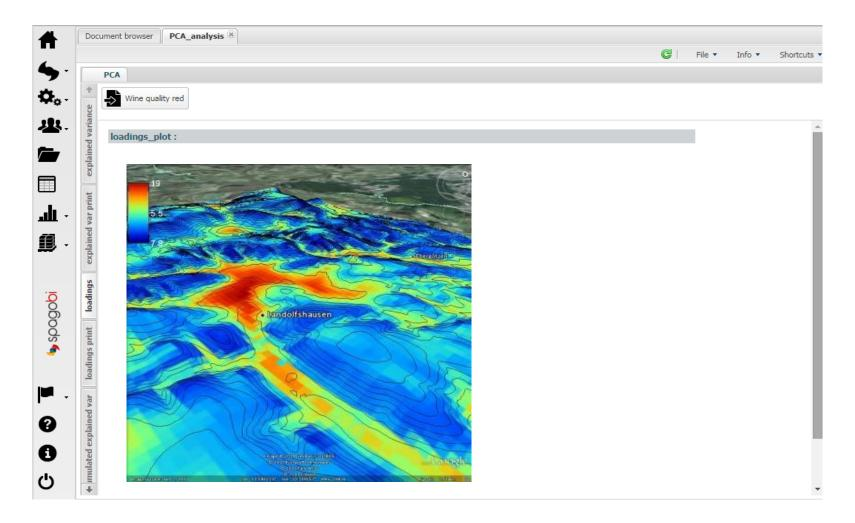


What-if analysis



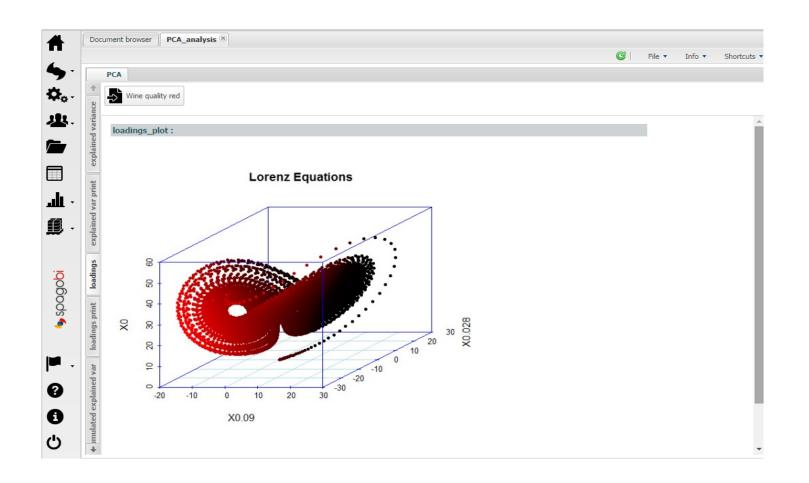


Data/text mining and advanced visualization



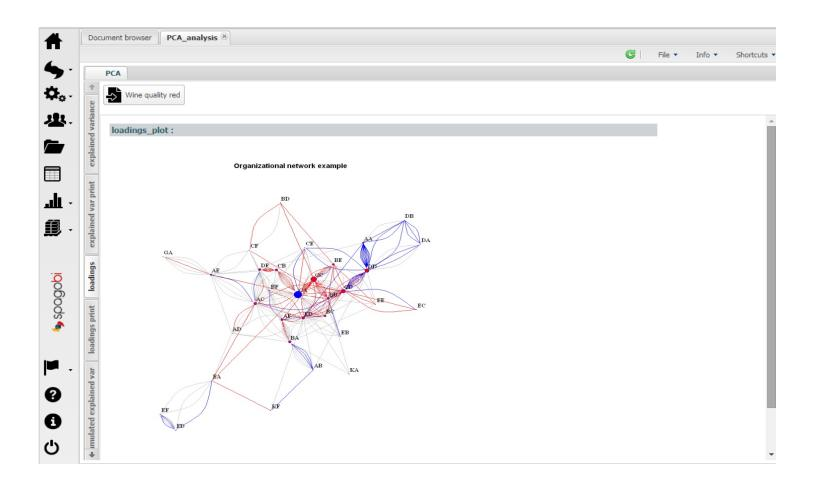


Data/text mining and advanced visualization



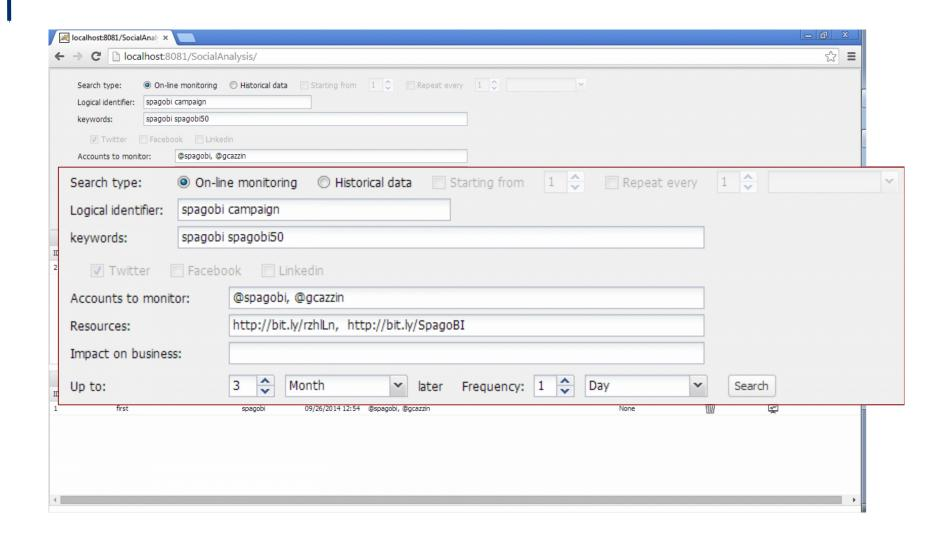


Data/text mining and advanced visualization



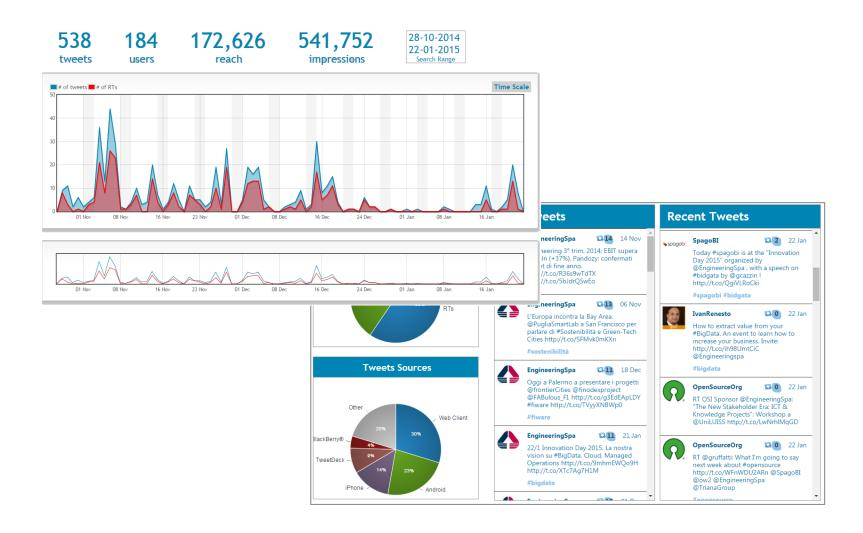


Social listening





Summary





Topics

Summary Topics

cs

Network

Distribution

Sentiment

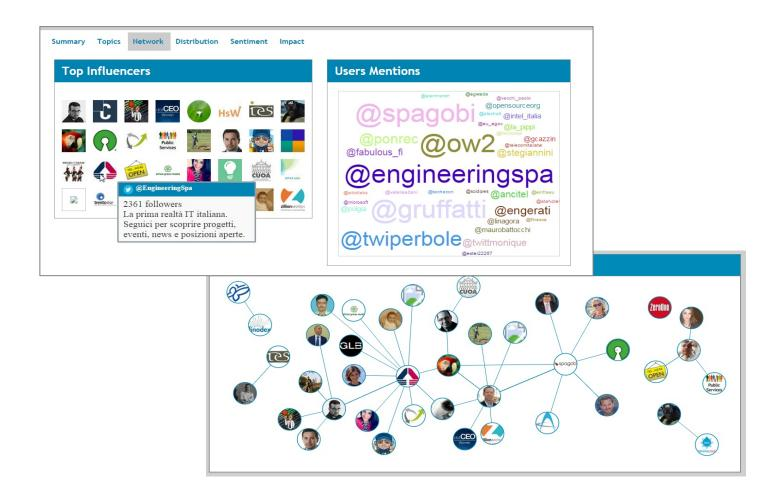
Impact

Hashtags Cloud #spagobilabs #associazioni #surveillance #startup #thumbsup #bologna #cloud #event #digitalact #coding #fiware #workflow #itim#ow2con #mfr14 #socialmedia #droni #imprese #ow2#spage #opendata #spago4g #pmi #bidgata #belgrado #jubula #anci2014 #drupalday #madeinitaly #valuechain #fp7_geyser#merrychristmas #businessintelligence#smartsurveillance





Networks



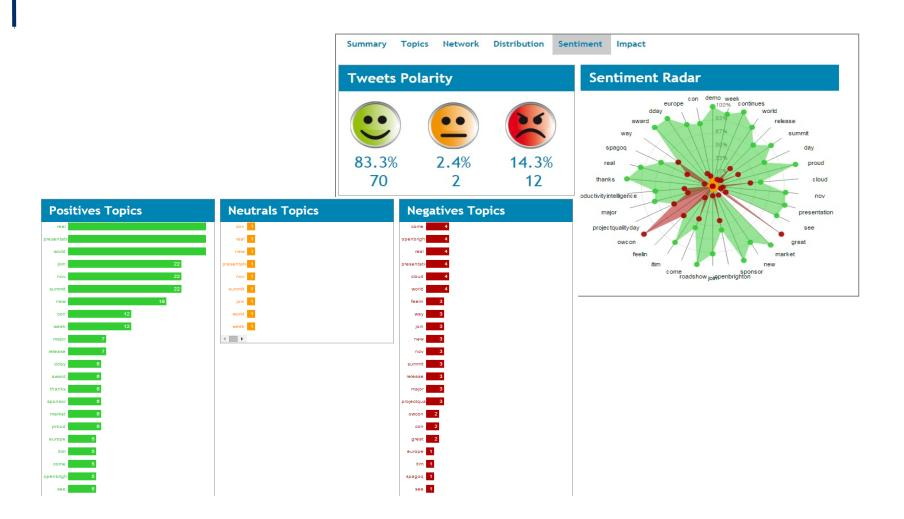


Distribution





Sentiment





Impact on business





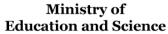
Who choses SpagoBI suite

"SpagoBI proved to be an application that goes beyond the conventional concept of BI, and it doesn't leave anything to be desired compared to other products. [...]"

David Oliveira, Technology and Quality Executive at Sepaco Hospital















"Thanks to SpagoBI, we have enhanced our decisional processes and managed our production process effectively. [...]"

Italian customer in the Industry & Services domain



SpagoBl as FIWARE Data Visualization GE

SpagoBI was enriched with:

- REST & JavaScript API
- cloud deployment scripts (Docker, Chef, FIWARE Lab image/blueprint)
- integration with other FIWARE GEs: IdM (OAuth2)
 Publish/Subscribe Context Broker CKAN open data portal Big Data Storage (Cosmos)



REST API examples

To execute a static report and retrieve result:

POST /restful-services/2.0/documents/<document_label>/content BODY

[... parameters ...]

To get the content of a dataset:

GET /restful-services/2.0/datasets/<dataset_label>/content QUERY PARAMETERS parameter_1=value_2¶meter_2=value_2&...



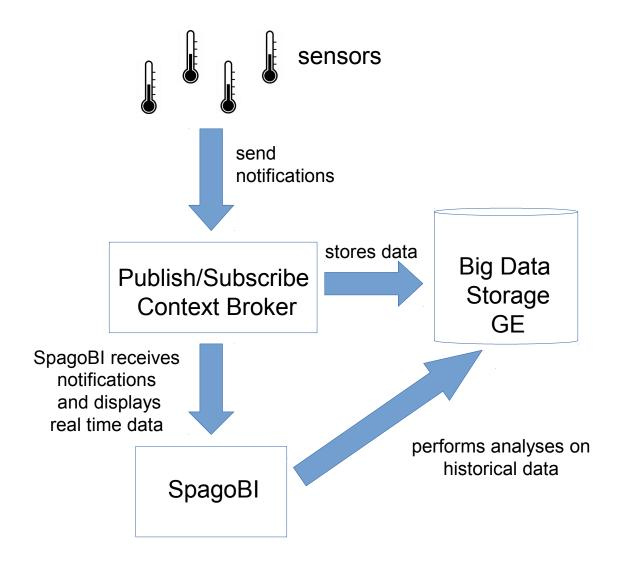
JavaScript API examples

To display a SpagoBI analytical document within another web application:

```
Sbi.sdk.api.injectDocument({
    documentLabel: '<label of analytical document>'
    , executionRole: '<user role to be considered>'
    , parameters: {<parameters' values>}
    , iframe: {
        height: '500px'
        , width: '100%'
        , style: 'border:1px solid grey;'
    }
});
```



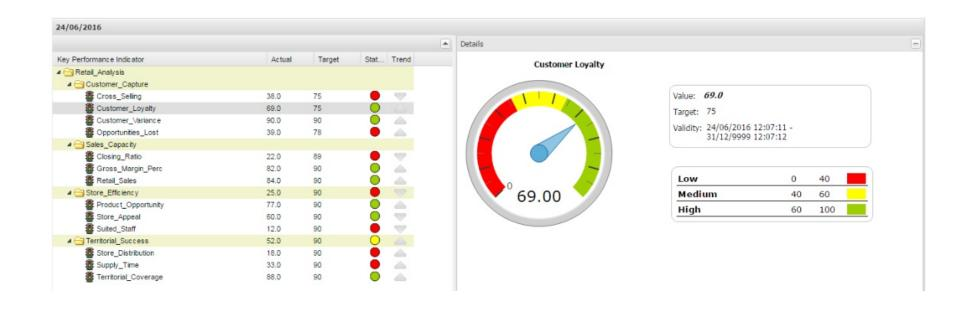
An IoT scenario





SpagoBI KPI engine

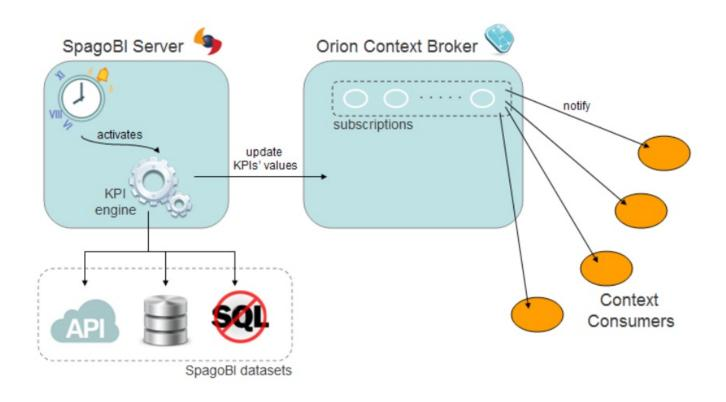
SpagoBI KPI document: business Key Performance Indicators





SpagoBI as context data producer

SpagoBI sends KPI values and alarms as context data





Useful links

SpagoBI web site: www.spagobi.org

FIWARE catalogue entry:

http://catalogue.fiware.org/enablers/data-visualization-spagobi

REST API:

http://docs.spagobi.apiary.io/

JavaScript API:

http://spagobi.readthedocs.org/en/latest/user/JS/README/index.html

Integration with other FIWARE GEs: http://spagobi.readthedocs.org/en/latest/index.html

SpagoBI courses on FIWARE academy: https://edu.fiware.org/course/view.php?id=141



Thank you!

http://fiware.org Follow @FIWARE on Twitter

